Shielded Drum Core Inductor

PA4330.XXXNLT Series







Height: 1.0mm Max

• Footprint: 2.2mm x 1.8mm Max

Quarter Contract Quarter Contract Quarter Contract Quarter Contract Quarter Contract Quarter Contract Quarter Contract Contract Contract Contract Contract Contract Quarter Contract Contract Contract Contract Quarter Contract Contract Contract Contract Contract Quarter Contract Contract Contract Contract Quarter Contract Contract Contract Contract Contract Contract Quarter Contract Contract Contract Contract Contract Contract Quarter Contract Contract Contract Contract Contract Quarter Contract Contract Contract Contract Contract Quarter Contract Contract Contract Contract Contract Contract Quarter Contract Contract Contract Contract Contract Contract Quarter Contract Contract Contract Contract Contract Contract Contract Contract Contract Contract Contract Contract Contract Contract Contract Contract C

Inductance Range: 0.47uH to 2.2uH

Shielded magnetic circuit reduces leakage flux, Fe base metal core enables high saturation and metalized core termination results in excellent shock resistance

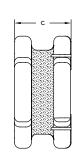
	Electrical Specifications @ 25°C — Operating Temperature -40°C to 125°C											
	INDUCTANCE 1MHz, 1V	RATED CURRENT	MIN. SELF-RESONANT FREQUENCY	_	OC STANCE	SATURATION CURRENT	HEATING CURRENT					
PART NUMBER				MAX.	TYP.	(20°C)	20°C Rise	40°C Rise				
	uH +/-20%	A	MHz	$\textbf{m}\Omega$	mΩ	A	A	A				
PA4330.471NLT	0.47	3.1	102	49	41	3.8	2.7	3.1				
PA4330.681NLT	0.68	2.8	77	65	57	3.5	2.5	2.8				
PA4330.102NLT	1	2.35	70	90	75	3.35	2.05	2.35				
PA4330.222NLT	2.2	1.7	39	170	142	1.8	1.45	1.7				

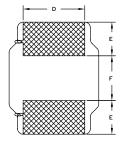
NOTES:

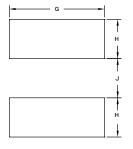
- Actual temperature of the component during system operation (ambient plus temperature rise) must be within the standard operating range.
- The rated current as listed is either the saturation current (20°C) or the heating current (40°C Rise) depending on which value is lower.
- The saturation current is the current at which the initial inductance drops approximately 30% at the stated ambient temperature. This current is determined by placing the component in the specified
- ambient environment and applying a short duration pulse current (to eliminate self-heating effect) to the component.
- 4. The heating current is the DC current required to raise the component temperature by approximately 20°C or 40°C. Take note that the components' performance varies depending on the system conditions. It is suggested that the component be tested at the system level, to verify the temperature rise of the component during system operation.
- 5. Maximum voltage across terminals to be limited to <25Vdc.

Mechanical Schematic

PA43330.XXXNLT









FINAL OUTLINE

SUGGESTED PAD LAYOUT

Part Number	A (max)	B (max)	C	D	E	F	G	Н	J
PA4330.XXXNLT	2.2 MAX	1.8 MAX	1.0 MAX	(1.5)	(0.6)	(0.8)	(1.70)	(0.7)	(0.7)

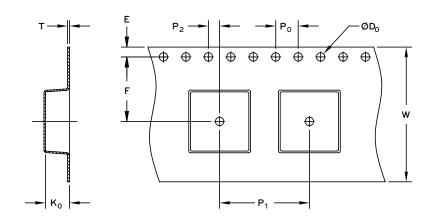
pulseelectronics.com P749.B (05/15)

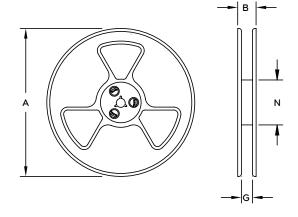
Shielded Drum Core Inductor

PA4330.XXXNLT Series



TAPE & REEL INFO





SURFACE MOUNTING TYPE, REEL/TAPE LIST														
ТҮРЕ	REEL SIZE (mm)			TAPE SIZE (mm)									QTY	
	A	В	G	N	E	F	Do	P	Po	P ₂	W	T	Ko	PCS/REEL
PA4330.XXXNLT	Ø178	14.4	8.4	58	1.75	3.5	1.5	4	4	2	8	0.25	1.2	2000

For More Information

Pulse Worldwide
HeadquartersPulse Europe12220 World Trade Drive
San Diego, CA 9212871083 Herrenberg

U.S.A.

Fax: 858 674 8262

Tel: 858 674 8100 Tel: 49 7032 7806 0

2

Fax: 49 7032 7806 12

Pulse China Headquarters
asse 15
B402, Shenzhen Academy of
Aerospace Technology Bldg.
10th Kejinan Road
High-Tech Zone
Nanshan District
Shenzhen, PR China 518057
7806 0 Tel: 86 755 33966678

Fax: 86 755 33966700

Pulse North China Room 2704/2705 Super Ocean Finance Ctr. 2067 Yan An Road West Shanghai 200336 China Tel: 86 21 62787060

Fax: 86 2162786973

Pulse South Asia 135 Joo Seng Road #03-02 PM Industrial Bldg. Singapore 368363

> Tel: 65 6287 8998 Fax: 65 6287 8998

Pulse North Asia

3F, No. 198 Zhongyuan Road Zhongli City Taoyuan County 320 Taiwan R. O. C. Tel: 886 3 4356768 Fax: 886 3 4356823 (Pulse) Fax: 886 3 4356820 (FRE)

Performance warranty of products offered on this data sheet is limited to the parameters specified. Data is subject to change without notice. Other brand and product names mentioned herein may be trademarks or registered trademarks of their respective owners. © Copyright, 2015. Pulse Electronics, Inc. All rights reserved.

pulseelectronics.com P749.B (05/15)