

RF360 Europe GmbH

A Qualcomm – TDK Joint Venture

SAW Components

SAW Rx 2in1 output diplex filter

GSM 850 / GSM 900

Series/type: B9803 Ordering code: B39941B9803P810

Date: July 14, 2009 Version: 2.0

RF360 products mentioned within this document are offered by RF360 Europe GmbH and other subsidiaries of RF360 Holdings Singapore Pte. Ltd. (collectively, the "RF360 Subsidiaries"). RF360 Holdings Singapore Pte. Ltd. is a joint venture of Qualcomm Global Trading Pte. Ltd. and EPCOS AG. References in this documentation to EPCOS AG should properly reference, and shall be read to reference, the RF360 Subsidiaries.

RF360 Europe GmbH, Anzinger Str. 13, München, Germany

© 2016 RF360 Europe GmbH and/or its affiliated companies. All rights reserved.

These materials, including the information contained herein, may be used only for informational purposes by the customer. The RF360 Subsidiaries assume no responsibility for errors or omissions in these materials or the information contained herein. The RF360 Subsidiaries reserve the right to make changes to the product(s) or information contained herein without notice. The materials and information are provided on an AS IS basis, and the RF360 Subsidiaries assume no liability and make no warranty or representation, either expressed or implied, with respect to the materials, or any output or results based on the use, application, or evaluation of such materials, including, without limitation, with respect to the non-infringement of trademarks, patents, copyrights or any other intellectual property rights or other rights of third parties.

No use of this documentation or any information contained herein grants any license, whether express, implied, by estoppel or otherwise, to any intellectual property rights, including, without limitation, to any patents owned by QUALCOMM Incorporated or any of its subsidiaries.

Not to be used, copied, reproduced, or modified in whole or in part, nor its contents revealed in any manner to others without the express written permission of RF360 Europe GmbH.

Qualcomm and Qualcomm RF360 are trademarks of Qualcomm Incorporated, registered in the United States and other countries. RF360 is a trademark of Qualcomm Incorporated. Other product and brand names may be trademarks or registered trademarks of their respective owners.

This technical data may be subject to U.S. and international export, re-export, or transfer ("export") laws. Diversion contrary to U.S. and international law is strictly prohibited.



SAW Components

SAW Rx 2in1 output diplex filter GSM 850 / GSM 900

Series/type: Ordering code:

B9803 B39941B9803P810

Date: Version: July 14, 2009 2.0

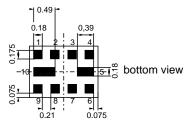
© EPCOS AG 2015. Reproduction, publication and dissemination of this publication, enclosures hereto and the information contained therein without EPCOS' prior express consent is prohibited.

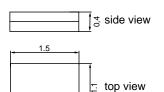
EPCOS AG is a TDK Group Company.

SAW Components		B9803
SAW Rx 2in1 output diple	ex filter	881.5 / 942.5 MHz
Data sheet	SMD	
Application		
Low-loss 2in1 RF filter	•	
GSM 900 and GSM 850 sy Usable passband:	stems, receive path (Rx)	
Filter 1 (GSM 800): 25 MF	łz	
Filter 2 (GSM 900): 35 MH		@ contes
Unbalanced to balanced op	peration for all filters	7+50
Impedance transformation both filters	from 50 Ω to 150 Ω for	
 Low amplitude ripple 		
Suitable for GPRS class 1 t	to 12	

Features

- Package size 1.5 x1.1 x 0.4 mm³
- Package code QCT10L
- RoHS compatible
- Approx. weight 0.003 g
- Package for Surface Mount Technology (SMT)
- Ni, gold-plated terminals
- Electrostatic Sensitive Device (ESD)

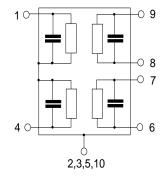




5

Pin configuration

- 1 Input [Filter 1]
- 4 Input [Filter 2]
- 8,9 Output, balanced [Diplex]
- To be grounded ■ 6,7
- 2,3,5,10 Case-ground



2

SAW Components					B9803
SAW Rx 2in1 output diplex filter 881.5 / 942.5					31.5 / 942.5 MHz
Data sheet Since And					
Characteristics of filter 1 (GSM 850)					
Temperature range for specification: Terminating source impedance:	T = Z ₂ =	-20 °C 50 Ω	to +85 °C		
Terminating load impedance:			21 nH (l	calanced	i)
	-				,
		min.	typ. @ 25 ℃	max.	
Center frequency	f _C	—	881.5	—	MHz
Maximum insertion attenuation 869.0 894.0 MHz	$lpha_{max}$	_	1.7 ¹⁾	2.6	dB
Amplitude ripple (p-p) 869.0 894.0 MHz	Δα	—	0.6	1.4	dB
Input VSWR 869.0 894.0 MHz		—	1.9	2.3	
Output VSWR 869.0 894.0 MHz		_	1.8	2.3	
Common mode rejection ratio 869.0 894.0 MHz		19	23	_	dB
Attenuation 10.0 447.0 MHz	α	45	55	_	dB
447.0 849.0 MHz 914.2 1000.0 MHz		30 24	38 30	_	dB dB
1000.0 1850.0 MHz 1850.0 1920.0 MHz		28 40	37 49		dB dB
1850.0 1920.0 MHz 1920.0 4000.0 MHz		40 35	49 41	_	dB
4000.0 6000.0 MHz		32	37		dB

¹⁾ Typical value excluding PCB losses.

SAW Components

B9803 881.5 / 942.5 MHz

SAW Rx 2in1 output diplex filter

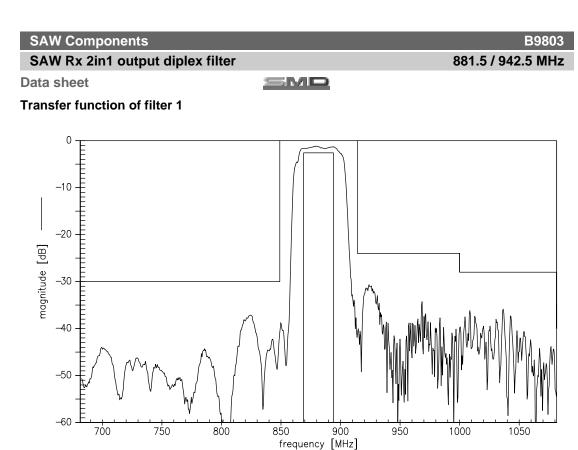
Data sheet

SMD

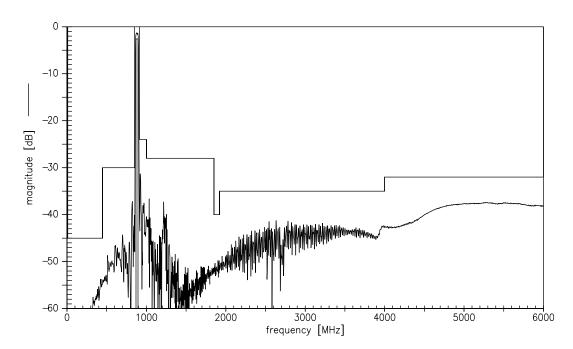
Maximum ratings of filter 1

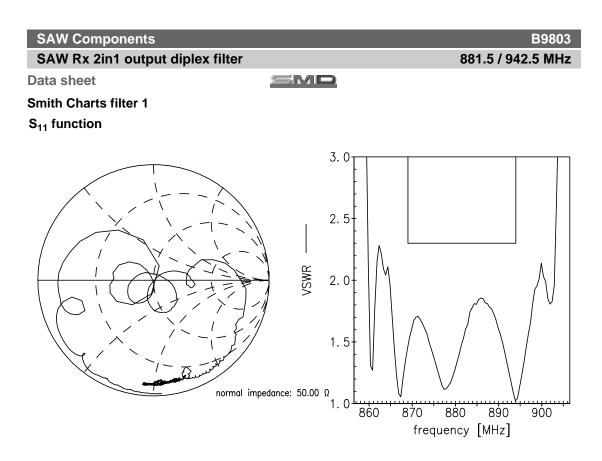
Operable temperature range	Т	-40/+85	°C	
Storage temperature range	T _{stg}	-40/+85	°C	
DC voltage	V_{DC}	5	V	
ESD voltage	V_{ESD}	100 ¹⁾	V	machine model, 1 pulse
Input power at				
GSM 850, GSM 900	P _{IN}	15	dBm	effective power in the on-state,
GSM 1800, GSM 1900	P _{IN}	15	dBm	duty cycle 4:8
Tx bands				

¹⁾ acc. to JESD22-A115A (machine model), 1 negative & 1 positive pulse.

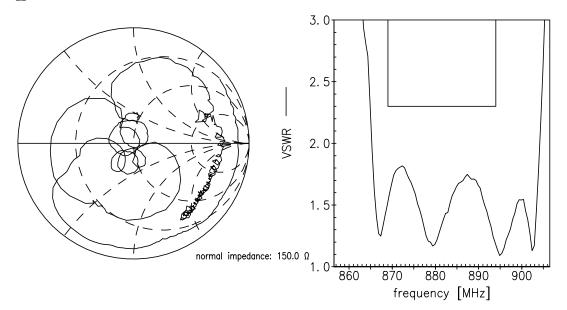


Transfer function of filter 1 - wideband





S₂₂ function



Please read *cautions and warnings and important notes* at the end of this document.

SAW Components					B9803
SAW Rx 2in1 output diplex filter			88	31.5 / 942.5 MHz	
Data sheet Since And					
Characteristics of filter 2 (GSM 900)					
Temperature range for specification: Terminating source impedance: Terminating load impedance:	T = Z _S = Z _L =	50 Ω	to +85 °C 21 nH (t	palanced	(k
		min.	typ. @ 25 °C	max.	
Center frequency	f _C	_	942.5	_	MHz
Maximum insertion attenuation 925.0 960.0 MHz	α _{max}	_	2.1 ¹⁾	2.9	dB
Amplitude ripple (p-p) 925.0 960.0 MHz	Δα	_	0.9	1.8	dB
Input VSWR 925.0 960.0 MHz		_	1.7	2.2	
Output VSWR 925.0 960.0 MHz		_	1.7	2.1	
Common mode rejection ratio					
925.0 960.0 MHz		18	21	—	dB
Attenuation 10.0 480.0 MHz 480.0 880.0 MHz 880.0 905.0 MHz 905.0 915.0 MHz 980.2 1000.0 MHz 1000.0 1850.0 MHz	α	45 30 28 15 25 28	53 44 33 24 28 31		dB dB dB dB dB dB
1850.0 1920.0 MHz 1920.0 6000.0 MHz		40 34	47 39	_	dB dB

1) Typical value excluding PCB losses.

SAW Components

B9803

881.5 / 942.5 MHz

SAW Rx 2in1 output diplex filter

Data sheet

SMD

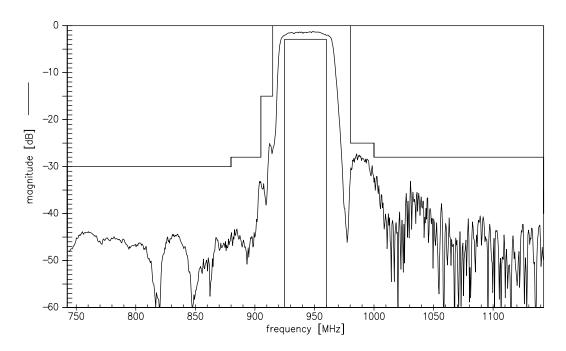
Maximum ratings of filter 2

		-	-	
Operable temperature range	Т	-40/+85	°C	
Storage temperature range	T _{stg}	-40/+85	°C	
DC voltage	V_{DC}	5	V	
ESD voltage	V_{ESD}	100 ¹⁾	V	machine model, 1 pulse
Input power at				
GSM 850, GSM 900	PIN	15	dBm	effective power in the on-state,
GSM 1800, GSM 1900	PIN	15	dBm	duty cycle 4:8
Tx bands				

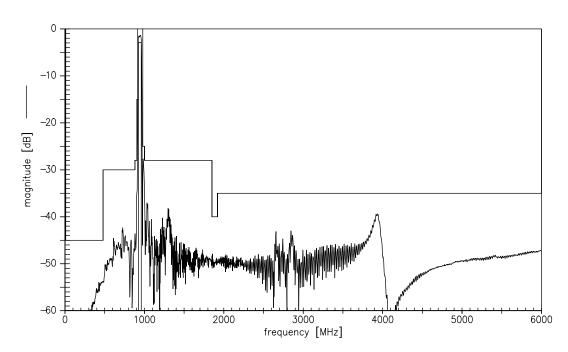
¹⁾ acc. to JESD22-A115A (machine model), 1 negative & 1 positive pulse.



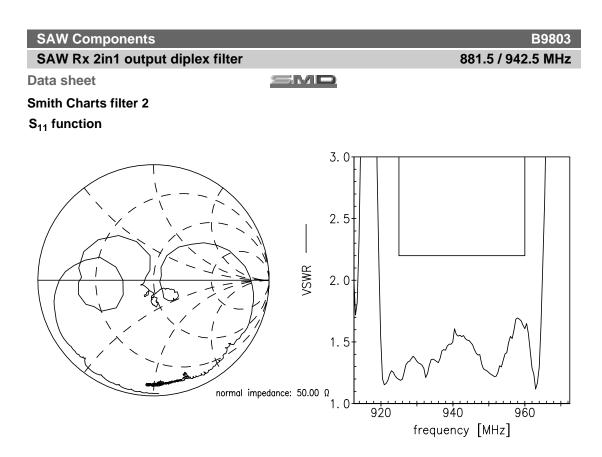
Transfer function of filter 2



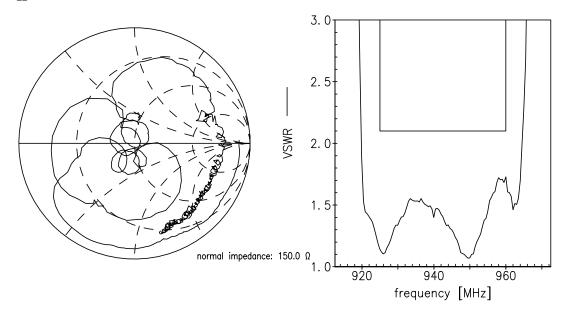
Transfer function of filter 2 - wideband



9



S₂₂ function



SAW Components

B9803 881.5 / 942.5 MHz

SAW Rx 2in1 output diplex filter

Data sheet

SMD

Maximum ratings of filter 2

		-	-	
Operable temperature range	Т	-40/+85	°C	
Storage temperature range	T _{stg}	-40/+85	°C	
DC voltage	V_{DC}	5	V	
ESD voltage	V_{ESD}	100 ¹⁾	V	machine model, 1 pulse
Input power at				
GSM 850, GSM 900	PIN	15	dBm	effective power in the on-state,
GSM 1800, GSM 1900	PIN	15	dBm	duty cycle 4:8
Tx bands				

¹⁾ acc. to JESD22-A115A (machine model), 1 negative & 1 positive pulse.

881.5 / 942.5 MHz

SAW Components

B9803

SAW Rx 2in1 output diplex filter

Data sheet

SMD

References

Туре	B9803			
Ordering code	B39941B9803P810			
Marking and package	C61157-A8-A19			
Packaging	F61074-V8227-Z000			
Date codes	L_1126			
S-parameters	B9803_LB_NB.s3p B9803_LB_WB.s3p B9803_UB_NB.s3p B9803_UB_WB.s3p			
Soldering profile	S_6001			
RoHS compatible	defined as compatible with the following documents: "DIRECTIVE 2002/95/EC OF THE EUROPEAN PARLIAMENT AND OF THE COUNCIL of 27 January 2003 on the restriction of the use of certain hazardous substances in electrical and electronic equipment. 2005/618/EC from April 18th, 2005, amending Directive 2002/95/EC of the European Parliament and of the Council for the purposes of establishing the maxi- mum concentration values for certain hazardous substances in electrical and electronic equipment."			
Moldability	Before using in overmolding environment, please contact your EPCOS sales office.			

For further information please contact your local EPCOS sales office or visit our webpage at www.epcos.com .

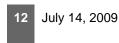
Published by EPCOS AG

Surface Acoustic Wave Components Division P.O. Box 80 17 09, 81617 Munich, GERMANY

© EPCOS AG 2009. This brochure replaces the previous edition.

For questions on technology, prices and delivery please contact the Sales Offices of EPCOS AG or the international Representatives.

Due to technical requirements components may contain dangerous substances. For information on the type in question please also contact one of our Sales Offices.





The following applies to all products named in this publication:

- 1. Some parts of this publication contain statements about the suitability of our products for certain areas of application. These statements are based on our knowledge of typical requirements that are often placed on our products in the areas of application concerned. We nevertheless expressly point out that such statements cannot be regarded as binding statements about the suitability of our products for a particular customer application. As a rule, EPCOS is either unfamiliar with individual customer applications or less familiar with them than the customers themselves. For these reasons, it is always ultimately incumbent on the customer to check and decide whether an EPCOS product with the properties described in the product specification is suitable for use in a particular customer application.
- 2. We also point out that in individual cases, a malfunction of electronic components or failure before the end of their usual service life cannot be completely ruled out in the current state of the art, even if they are operated as specified. In customer applications requiring a very high level of operational safety and especially in customer applications in which the malfunction or failure of an electronic component could endanger human life or health (e.g. in accident prevention or life-saving systems), it must therefore be ensured by means of suitable design of the customer application or other action taken by the customer (e.g. installation of protective circuitry or redundancy) that no injury or damage is sustained by third parties in the event of malfunction or failure of an electronic component.
- 3. The warnings, cautions and product-specific notes must be observed.
- 4. In order to satisfy certain technical requirements, some of the products described in this publication may contain substances subject to restrictions in certain jurisdictions (e.g. because they are classed as hazardous). Useful information on this will be found in our Material Data Sheets on the Internet (www.epcos.com/material). Should you have any more detailed questions, please contact our sales offices.
- 5. We constantly strive to improve our products. Consequently, the products described in this publication may change from time to time. The same is true of the corresponding product specifications. Please check therefore to what extent product descriptions and specifications contained in this publication are still applicable before or when you place an order. We also reserve the right to discontinue products named in this publication will always be available. The aforementioned does not apply in the case of individual agreements deviating from the foregoing for customer-specific products.
- 6. Unless otherwise agreed in individual contracts, all orders are subject to the current version of the "General Terms of Delivery for Products and Services in the Electrical Industry" published by the German Electrical and Electronics Industry Association (ZVEI).
- 7. The trade names EPCOS, BAOKE, Alu-X, CeraDiode, CSMP, CSSP, CTVS, DSSP, MiniBlue, MiniCell, MKK, MLSC, MotorCap, PCC, PhaseCap, PhaseCube, PhaseMod, PhiCap, SIFERRIT, SIFI, SIKOREL, SilverCap, SIMDAD, SIMID, SineFormer, SIOV, SIP5D, SIP5K, ThermoFuse, WindCap are trademarks registered or pending in Europe and in other countries. Further information will be found on the Internet at www.epcos.com/trademarks.

